### Service and Repair Instructions

## Vertex Fasteners Pneumatic Stapler Type VA0262

This Spare parts list/service instructions and the enclosed operator's manual constitute the operating instructions. Read both before use and strictly observe safety instructions.

#### To replace worn and broken parts

**Attention!** Always disconnect the tool from its air supply and empty staple magazine. The cap has to be fixed with a torque wrench adjusted to 8 Nm.

#### To replace driver blade

Loosen cap VC7075 (fig. 1). Remove piston-driver blade assembly with a spare driver blade (fig. 2). With a pin punch tap out pin VC7330 (fig.3). The driver blade can then be removed. Replacement of the blade is a reversal of the above procedure.

### Replacement of the piston O-ring

See instructions "to replace driver blade", then replace O-ring VC7326 (fig. 3), apply grease or oil before refitting.

After inserting the pin VC7330 the holes at both sides of the plastic piston have to be deformed again to prevent movement of the pin, which can then damage the cylinder. In order to do this, lay a drift punch, diameter 3mm, across the hole (fig.4) and hit the punch drift with a hammer so that the hole is deformed a little bit.

#### To replace bumper

See instruction "to replace driver blade", then remove bumper and cylinder. Before refitting grease the parts with O-ring grease or oil.

#### To replace tension spring and pusher

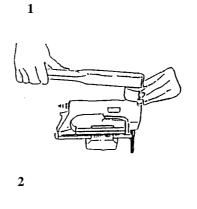
With a pin punch tap out pin VC7065 from the cover stop. Push the cover stop forward and remove, then remove rail assembly from the magazine cover. Hook new tension spring VC7063 onto feeder bar; lead it backwards under the pulley and over the hook inside the rail assembly (fig. 5).

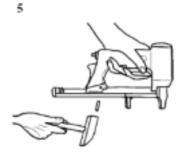
#### To replace O-rings on valve system

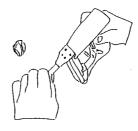
Remove pin VC7329 and remove the trigger. Remove cap screw VC7365 to release valve cap (fig. 6). Remove valve gasket and tap out all components of the valve. Figure 7 shows a breakdown of the valve components, which are accessible once the valve cap has been removed. Replace the O-rings and grease, or oil before re-assembling.

### To replace silencer

Remove cover as described above. Remove pin VC7065. Remove latch cover and leg spring. Take out silencer towards the rear and replace.

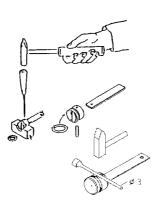








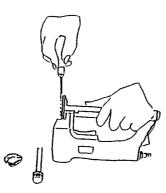
3

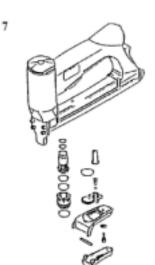












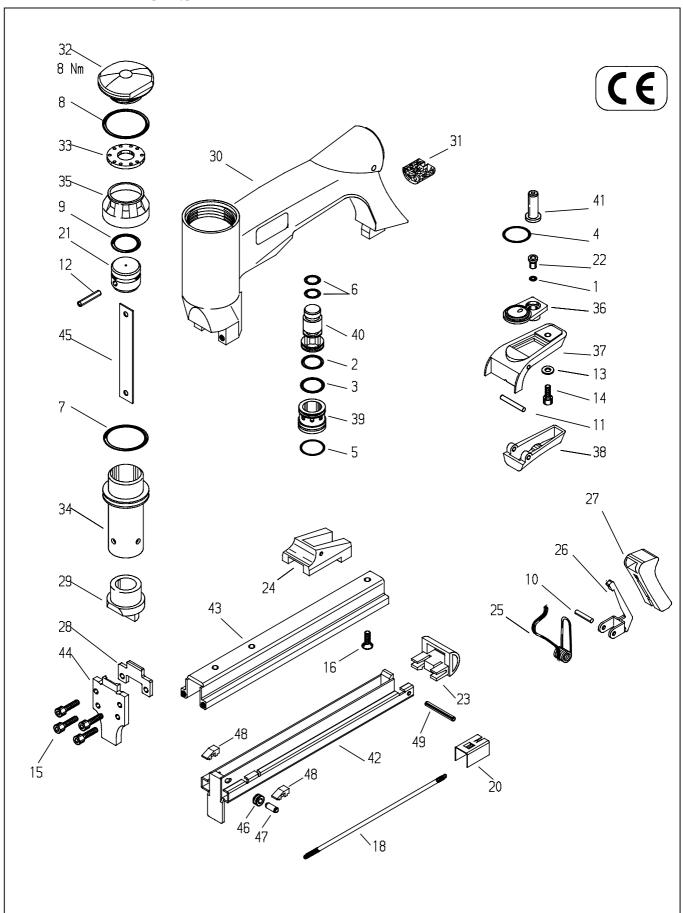


1798 Sherwin Avenue Des Plaines, IL 60018 U.S.A. **EMAIL**: vertex@leggett.com

**PHONE**: 847-768-6139 **FAX**: 847-768-7192

# **Parts Identification**

**Vertex Fasteners Pneumatic Stapler Type VA0262** 



THIS DOCUMENT DRAWING IS STRICTLY THE SOLE AND PROPRIETORY PROPERTY OF VERTEX FASTENERS A LEGGETT & PLATT COMPANY. THE ENGINEERING AND DESIGN DATA PRINTED, WRITTEN, DISCLOSED AND CONTAINED HEREIN IS NOT TO BE REPRODUCED DISCLOSED OR USED IN WHOLE OR PART WITHOUT THE WRITTEN CONSENT AND PERMISSION FROM VERTEX FASTENERS.

# **Tool Parts**

**Vertex Fasteners Pneumatic Stapler Type VA0262** 

| Call-out Number | Part Number | Description            | Quantity |
|-----------------|-------------|------------------------|----------|
| 1               | VC7276      | O ring                 | 1        |
|                 | VC7276      | O-ring                 |          |
| 2               | VC7280      | O-ring                 | 1        |
| 3               | VC7281      | O-ring                 | 1        |
| 4               | VC7292      | O-ring                 | 1        |
| 5               | VC7300      | O-ring                 | 1        |
| 6<br>7          | VC7307      | O-ring                 | 1        |
|                 | VC7311      | O-ring                 |          |
| 8               | VC7313      | O-ring                 | 1        |
| 9<br>10         | VC7326      | O-ring                 | 1 1      |
|                 | VC7065      | Pin                    |          |
| 11              | VC7329      | Pin                    | 1        |
| 12              | VC7330      | Pin                    | 1        |
| 13              | VC7354      | Washer                 | 1        |
| 14              | VC7365      | Socket head cap screw  | 1        |
| 15              | VC7390      | Socket head cap screw  | 4        |
| 16              | VC7389      | Socket head flat screw | 1        |
| 18              | VC7063      | Tension spring         | 1        |
| 20              | VC7061      | Pusher                 | 1        |
| 21              | VC7058      | Piston                 | 1        |
| 22              | VC7059      | Valve stem             | 1        |
| 23              | VC7016      | End piece              | 1        |
| 24              | VC7013      | Cover stop             | 1        |
| 25              | VC7066      | Leg spring             | 1        |
| 26              | VC7067      | Latch                  | 1        |
| 27              | VC7068      | Latch cover            | 1        |
| 28              | VC7070      | Nose plate             | 1        |
| 29              | VC7072      | Bumper                 | 1        |
| 30              | VC7073      | Body                   | 1        |
| 31              | VC7074      | Muffler                | 1        |
| 32              | VC7075      | Сар                    | 1        |
| 33              | VC7076      | Damper                 | 1        |
| 34              | VC7077      | Cylinder               | 1        |
| 35              | VC7078      | Cylinder support       | 1        |
| 36              | VC7079      | Valve seal             | 1        |
| 37              | VC7080      | Valve cap              | 1        |
| 38              | VC7081      | Trigger                | 1        |
| 39              | VC7082      | Valve cylinder         | 1        |
| 40              | VC7083      | Valve shaft            | 1        |
| 41              | VC7084      | Intermediate valve     | 1        |
| 42              | VC7085      | Rail assembly          | 1        |
| 43              | VC7086      | Magazine cover         | 1        |
| 44              | VC7087      | Front nose             | 1        |
| 45              | VC7088      | Driver blade           | 1        |
| 46              | VC7089      | Pulley                 | 1        |
| 47              | VC7120      | Pin                    | 1        |
| 48              | VC7014      | Stop                   | 1        |
| 49              | VC7001      | Split pin              | 1        |